ATTACHMENT 3

FINANCIAL REPORT OFFICE OF COMPTROLLER OPERATIONS

DEPARTMENT OF ENVIRONMENTAL PROTECTION COAL AND CLAY MINE SUBSIDENCE INSURANCE FUND BALANCE SHEET FOR PERIODS ENDED JUNE 30

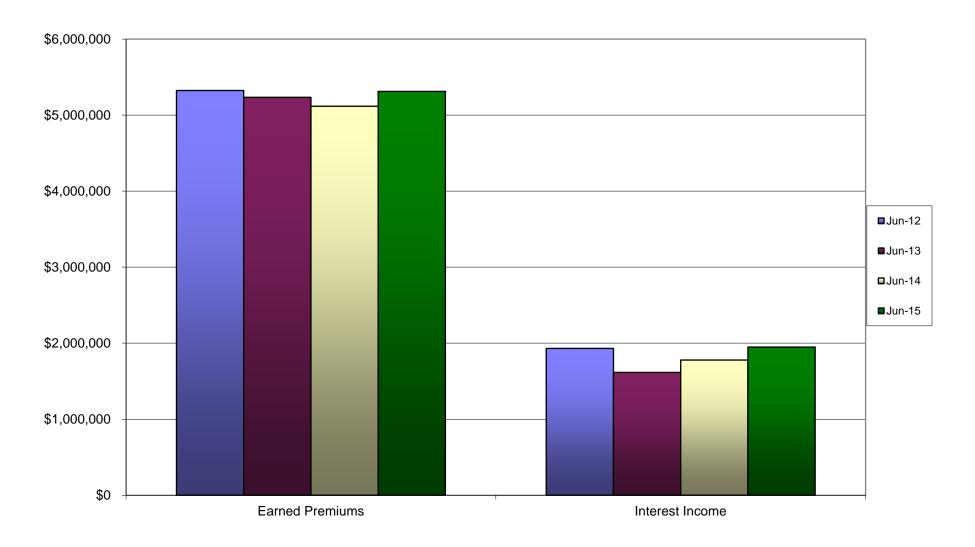
	FY 14 ENDING JUNE 2015	FY 13 ENDING JUNE 2014	FY 12 ENDING JUNE 2013	FY 11 ENDING JUNE 2012
ASSETS	JOINE 2013	JOINE 2014	30INL 2013	30NL 2012
CASH IN TRANSIT	13,492.81	74,253.29	60,893.60	73,878.41
TEMPORARY INVESTMENTS	101,445,332.44	97,369,781.70	94,161,090.28	90,941,271.62
FURNITURE AND EQUIPMENT	124,290.84	157,527.90	156,109.90	145,565.34
LESS ALLOWANCE FOR DEPRECIATION	•	,	•	,
TOTAL ASSETS	(68,073.88) \$ 101,515,042.21	(73,771.83) \$ 07,527,701.06	(42,549.84)	(32,496.72) \$ 91,128,218.65
TOTAL ASSETS	\$ 101,515,042.21	\$ 97,527,791.06	\$ 94,335,543.94	\$91,120,210.00
LANDU ITIEO				
LIABILITIES	- 4 - -4 - 00	4	.	* 44 = 000 = 0
VOUCHERS PAYABLE	\$ 51,554.39	\$ 192,997.95	\$ 84,416.45	\$ 117,602.59
UNEARNED PREMIUMS	2,453,896.59	2,384,224.51	2,258,476.71	2,616,586.68
TOTAL LIABILITIES	\$ 2,505,450.98	\$ 2,577,222.46	\$ 2,342,893.16	\$ 2,734,189.27
FUND EQUITY				
UNRESERVED FUND BALANCE	182,551.54	(556,758.21)	(145,471.09)	696,610.39
RESERVED ENCUMBRANCES	81,599.21	154,586.10	74,152.28	80,518.56
RESERVED FOR CATASTROPHIES	6,613,383.66	6,344,282.38	6,082,135.84	5,838,318.60
RESERVED OUTSTANDING CLAIMS	408,311.00	659,437.00	264,748.00	302,917.00
RESERVED NON-LAPSABLE BALANCES	353,889.42	390,368.84	2,444,367.49	652,560.31
RESERVED IN LIEU OF REINSURANCE	91,369,856.40	87,958,652.49	83,272,718.26	80,823,104.52
TOTAL FUND EQUITY	\$ 99,009,591.23	\$ 94,950,568.60	\$ 91,992,650.78	\$ 88,394,029.38
TOTAL LIABILITIES AND FUND EQUITY	\$ 101,515,042.21	\$ 97,527,791.06	\$ 94,335,543.94	\$ 91,128,218.65

DEPARTMENT OF ENVIRONMENTAL PROTECTION COAL AND CLAY MINE SUBSIDENCE INSURANCE FUND STATEMENT OF CHANGES IN UNRESERVED FUND BALANCE FOR THE PERIODS ENDED JUNE 30

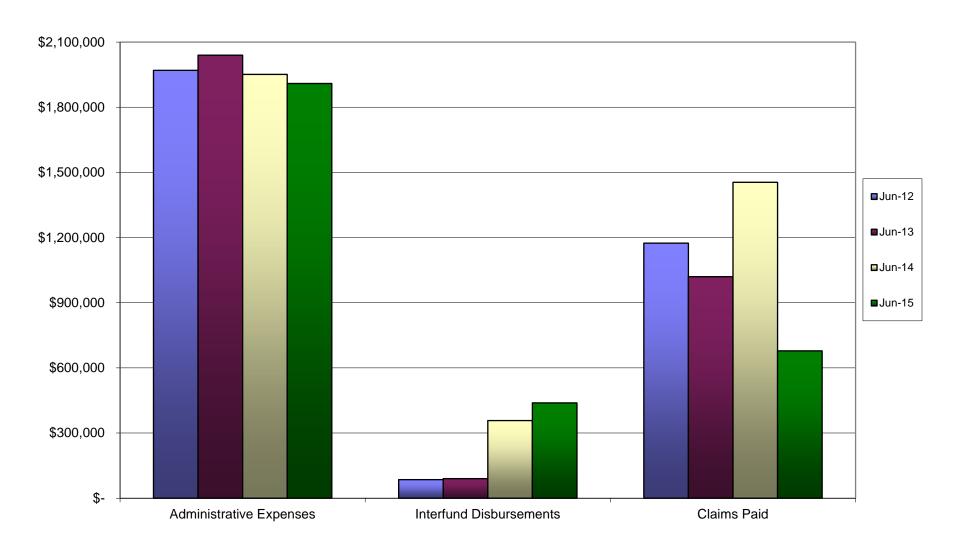
	FY 14 ENDING Jun-15	FY 13 ENDING Jun-14	FY 12 ENDING Jun-13	FY 11 ENDING Jun-12
UNRESERVED FUND BALANCE BEGINNING	(\$556,758.21)	(\$145,471.09)	\$696,610.39	\$11,190,438.01
ADD:				
RESERVE FOR OUTSTANDING CLAIMS - JULY 1	\$659,437.00	\$264,748.00	\$302,917.00	\$311,467.00
RESERVE IN LIEU OF REINSURANCE - JULY 1	87,958,652.49	83,272,718.26	80,823,104.52	66,882,111.19
PRIOR YEAR LAPSES EARNED PREMIUMS	369,942.01 5.312.353.75	2,344,381.26 5.117.182.95	631,528.16 5,234,454.68	430,400.54 5,324,318.61
INTEREST INCOME	1,948,549.69	1,778,321.65	1,615,706.22	1,931,257.23
INTEREST INCOME	1,940,549.09	1,770,321.03	1,013,700.22	1,951,257.25
TOTAL FUNDS AVAILABLE	\$95,692,176.73	\$92,631,881.03	\$89,304,320.97	\$86,069,992.58
LESS:				
CLAIMS PAID	\$678,459.97	\$1,454,574.56	\$1,020,006.95	\$1,174,415.42
ADMINISTRATIVE EXPENSES	1,885,182.41	1,920,161.06	2,010,749.80	1,944,994.32
(1) INTERFUND DISBURSEMENTS	438,850.91	357,490.66	90,118.92	85,532.54
(2) DEPRECIATION EXPENSE	31,505.59	31,221.99	29,113.12	25,056.90
PREMIUM REFUNDS	(7,131.01)	-	-	-
DEBT SERVICE EXPENDITURES		·-·-		60.65
CURRENT COMMITMENTS	81,599.21	154,586.10	74,152.28	80,518.56
RESERVED - CATASTROPHES	269,101.29	262,146.54	243,817.24	284,221.98
RESERVED NON-LAPSABLE BALANCES	353,889.42	390,368.84	2,444,367.49	652,560.31
RESERVE FOR OUTSTANDING CLAIMS - JUNE 30	408,311.00	659,437.00	264,748.00	302,917.00
RESERVE IN LIEU OF REINSURANCE	91,369,856.40	87,958,652.49	83,272,718.26	80,823,104.52
TOTAL EXPENSES/COMMITMENTS & RESERVE	\$95,509,625.19	\$93,188,639.24	\$89,449,792.06	\$85,373,382.20
UNRESERVED FUND BALANCE ENDING	\$182,551.54	(\$556,758.21)	(\$145,471.09)	\$696,610.39

⁽¹⁾FY 2014-15 Interfund Disbursements include reimbursements to the Department's General Fund for computer services utilized and indirect administrative activities associated with the program. (2)Depreciation method utilized is straight line for five years.

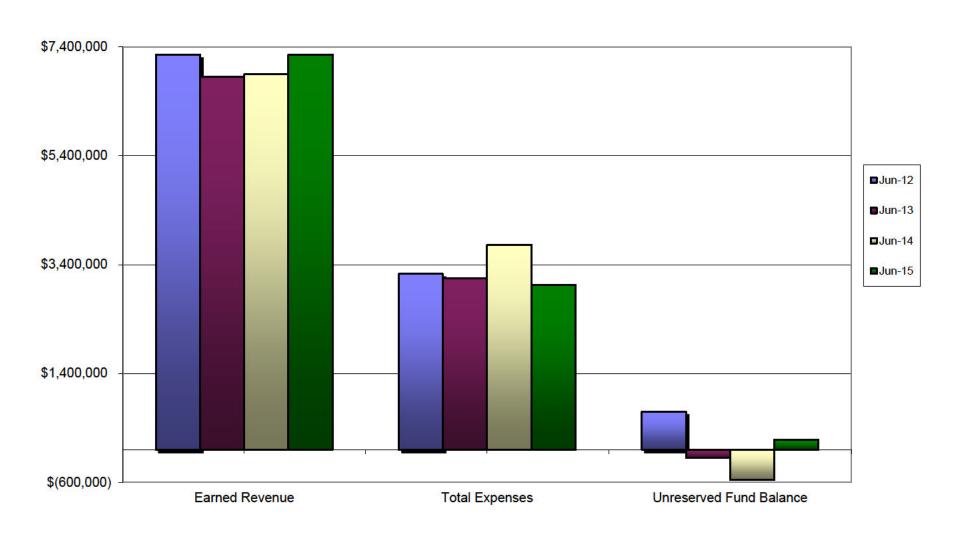
DEPARTMENT OF ENVIRONMENTAL PROTECTION COAL AND CLAY MINE SUBSIDENCE INSURANCE FUND EARNED REVENUE COMPARISON BY YEAR



DEPARTMENT OF ENVIRONMENTAL PROTECTION COAL AND CLAY MINE SUBSIDENCE INSURANCE FUND EXPENSE COMPARISON BY YEAR



DEPARTMENT OF ENVIRONMENTAL PROTECTION COAL AND CLAY MINE SUBSIDENCE INSURANCE FUND EARNED REVENUE, TOTAL EXPENSES AND UNRESERVED FUND BALANCE COMPARISON BY YEAR



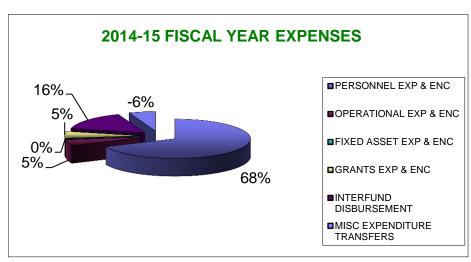
DEPARTMENT OF ENVIRONMENTAL PROTECTION COAL AND CLAY MINE SUBSIDENCE INSURANCE FUND STATEMENT OF CASH FLOWS FOR FISCAL YEARS 11-12 THROUGH 14-15

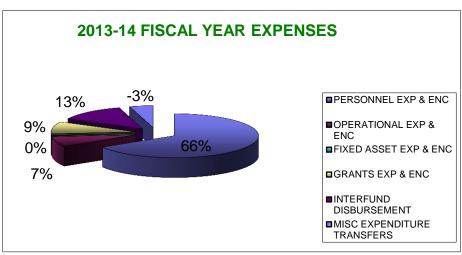
	14 FY ENDING JUNE 2015	13 FY ENDING JUNE 2014	12 FY ENDING JUNE 2013	11 FY ENDING JUNE 2012
CASH & INVESTMENTS - JULY 1	\$ 97,369,781.70	\$ 94,161,090.28	\$ 90,941,271.62	\$ 86,740,060.32
SOURCES OF CASH PREMIUMS COLLECTED INTEREST INCOME CHANGE IN CASH IN TRANSIT	\$ 5,382,025.82 1,948,549.69 60,760.48	\$ 5,242,930.75 1,778,321.65 (13,359.69)	\$ 4,876,344.71 1,615,706.22 12,984.81	\$ 5,684,439.54 1,931,257.23 (24,410.93)
TOTAL SOURCES OF CASH	\$ 7,391,335.99	\$ 7,007,892.71	\$ 6,505,035.74	\$ 7,591,285.84
USES OF CASH EXPENSES PRIOR FY APPROPRIATIONS EXPENSES CURRENT FY APPROPRIATIONS CHANGE IN VOUCHER PAYABLE	\$ 175,012.93 2,999,328.76 141,443.56	\$ 174,138.51 3,733,644.28 (108,581.50)	\$ 101,550.71 3,150,480.23 33,186.14	\$ 67,345.42 3,241,489.44 81,239.68
TOTAL USES OF CASH	\$ 3,315,785.25	\$ 3,799,201.29	\$ 3,285,217.08	\$ 3,390,074.54
NET CHANGE IN CASH	\$ 4,075,550.74	\$ 3,208,691.42	\$ 3,219,818.66	\$ 4,201,211.30
CASH & INVESTMENTS - JUNE 30	\$ 101,445,332.44	\$ 97,369,781.70	\$ 94,161,090.28	\$ 90,941,271.62
CASH & INVESTMENTS PER TREASURY DEPARTMENT	\$ 101,445,332.44	\$ 97,369,781.70	\$ 94,161,090.28	\$ 90,941,271.62

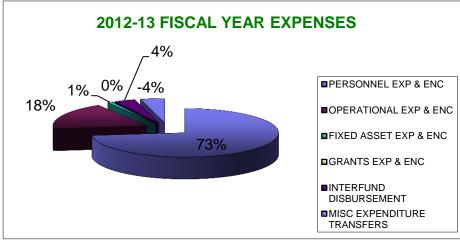
DEPARTMENT OF ENVIRONMENTAL PROTECTION COAL AND CLAY MINE SUBSIDENCE INSURANCE FUND ALLOCATION AND USE OF FUNDS

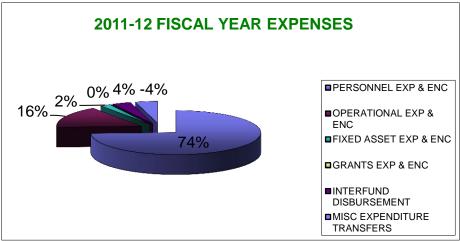
	FY	FY	FY	FY
FUNDS ALLOCATED	2014	2013	2012	2011
PERSONNEL	\$ 2,304,633.19	\$2,059,951.91	\$2,163,073.55	\$2,095,120.25
OPERATIONAL	578,000.00	934,000.00	925,881.08	1,273,834.46
FIXED ASSETS	32,000.00	11,000.00	78,000.00	80,000.00
GRANTS	475,000.00	475,000.00	475,000.00	150,000.00
INTERFUND DISBURSEMENTS	441,000.00	372,000.00	90,118.92	85,532.54
MISC EXPENDITURE TRANSFERS	(157,633.19)	(123,951.91)	(103,073.55)	(102,487.25)
TOTAL	\$ 3,673,000.00	\$3,728,000.00	\$3,629,000.00	\$3,582,000.00
FUNDS USED				
PERSONNEL EXP & ENC	1,894,767.11	1,828,815.02	1,811,429.02	1,797,173.87
OPERATIONAL EXP & ENC	131,602.51	204,235.52	452,103.27	386,442.69
FIXED ASSET EXP & ENC	3,966.48	1,418.00	20,482.16	45,608.91
GRANTS EXP & ENC	151,454.96	247,116.61	-	-
INTERFUND DISBURSEMENT	438,850.91	357,490.66	90,118.92	85,532.54
MISC EXPENDITURE TRANSFERS	(157,633.19)	(123,951.91)	(103,073.55)	(102,487.25)
TOTAL	\$ 2,463,008.78	\$2,515,123.90	\$2,271,059.82	\$2,212,270.76
FUNDS LAPSED				
PERSONNEL	409,866.08	231,136.89	351,644.53	297,946.38
OPERATIONAL	446,397.49	729,764.48	473,777.81	887,391.77
FIXED ASSET	28,033.52	9,582.00	57,517.84	34,391.09
GRANTS	323,545.04	227,883.39	475,000.00	150,000.00
INTERFUND DISBURSEMENTS	2,149.09	14,509.34	-	<u>-</u>
TOTAL	\$ 1,209,991.22	\$1,212,876.10	\$1,357,940.18	\$1,369,729.24

DEPARTMENT OF ENVIRONMENTAL PROTECTION COAL AND CLAY MINE SUBSIDENCE INSURANCE FUND EXPENSE COMPARISON PIE CHARTS

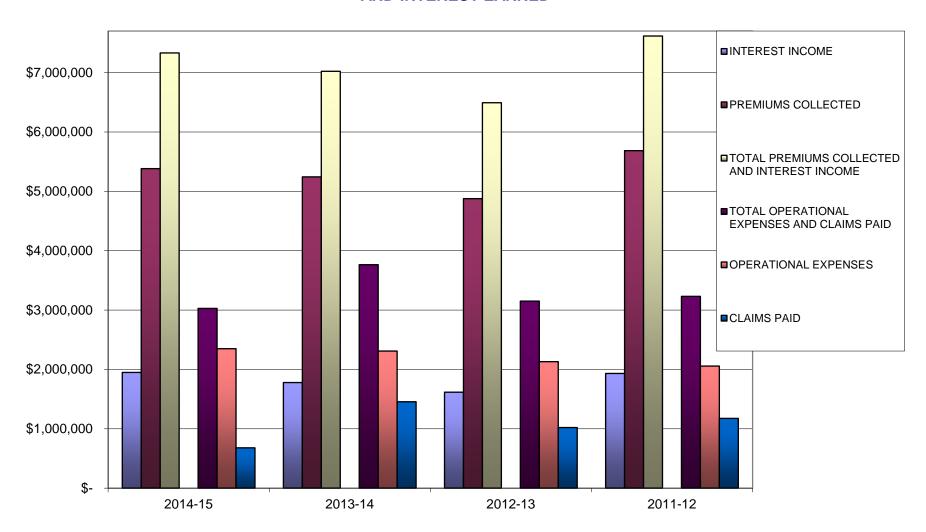








DEPARTMENT OF ENVIRONMENTAL PROTECTION COAL AND CLAY MINE SUBSIDENCE INSURANCE FUND COMPARISON OF CLAIMS PAID & OPERATIONAL EXPENSE VS PREMIUMS COLLECTED AND INTEREST EARNED



DEPARTMENT OF ENVIRONMENTAL PROTECTION COAL AND CLAY MINE SUBSIDENCE INSURANCE FUND USE OF CASH PIE CHARTS

