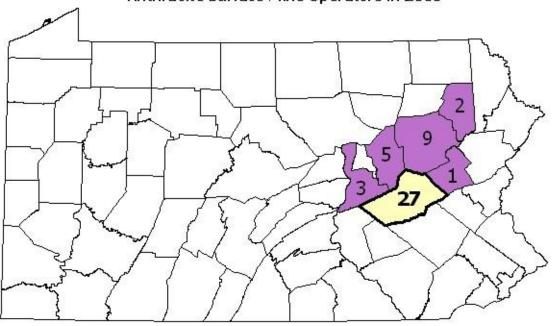
2008 ANTHRACITE COAL REFUSE SUMMARY PRODUCTION INFORMATION BY COUNTY

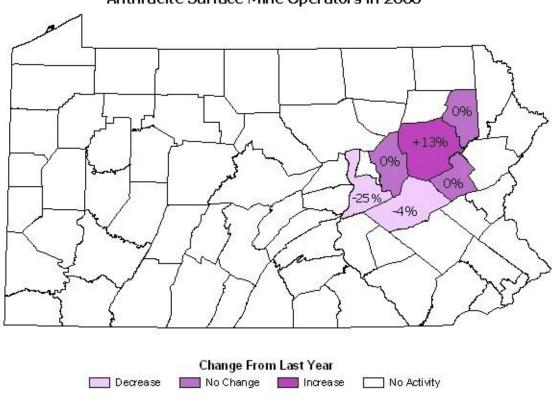
County	No. of Coal Refuse Operators	No. of Coal Refuse Sites	No. of Coal Refuse Site Employees	Hours Worked at Coal Refuse Sites	No. of Tons Produced at Coal Refuse Sites
Berks	1	1	2	4,350	7,252
Carbon	2	3	15	32,868	91,098
Columbia	1	1	2	714	15,416
Dauphin	1	1	1	500	0
Lackawanna	1	1	2	564	1,900
Luzerne	9	13	116	176,858	1,201,098
Montgomery	1	1	6	9,718	16,015
Northumberland	5	3	32	73,058	674,605
Schuylkill	23	30	147	218,092	3,437,120
REGION TOTALS	42*	54	323	516,722	5,444,504

^{*}Because some companies operate in more than one county, this figure does not equal the sum of the individual county totals.

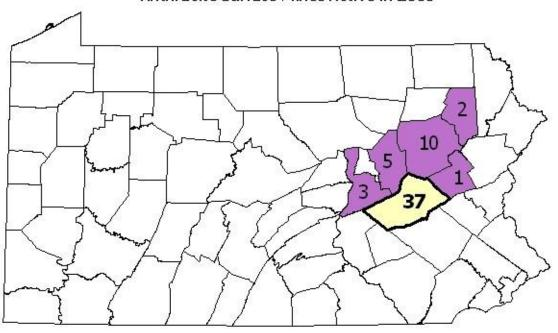
Anthracite Surface Mine Operators in 2008



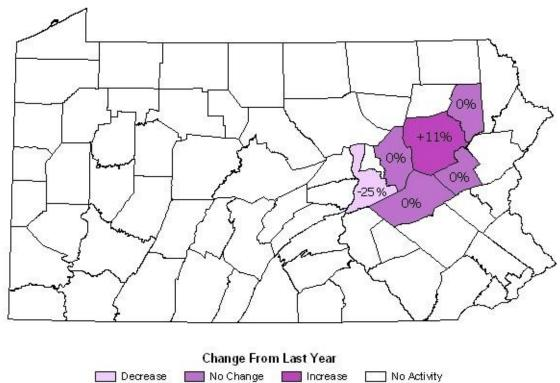
Anthracite Surface Mine Operators in 2008



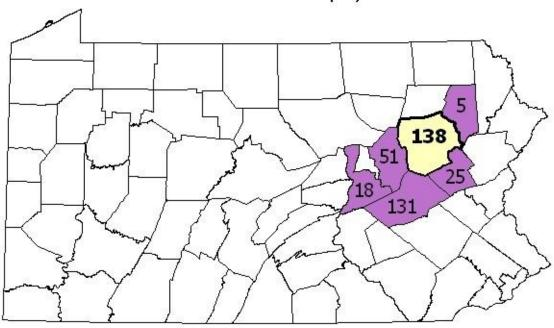
Anthracite Surface Mines Active in 2008



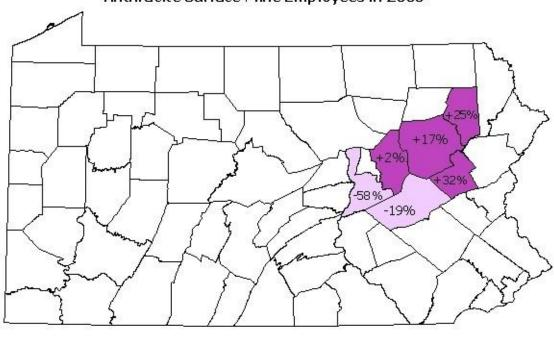
Anthracite Surface Mines Active in 2008



Anthracite Surface Mine Employees in 2008



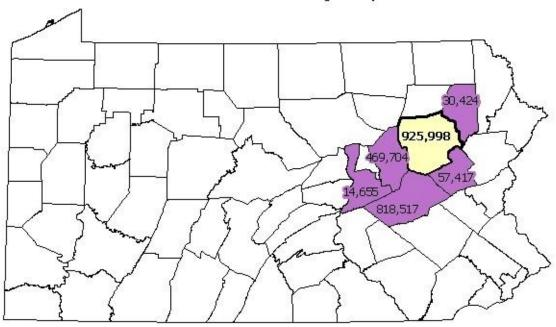
Anthracite Surface Mine Employees in 2008



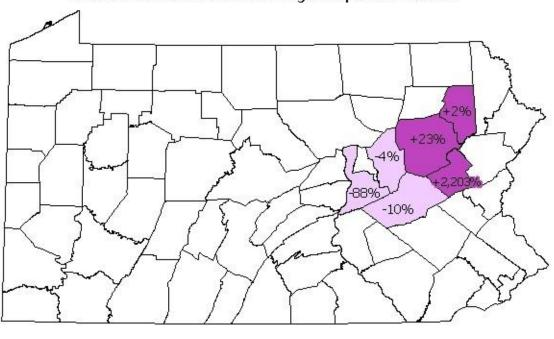
Change From Last Year

Decrease Increase No Activity

Anthracite Surface Mine Tonnages Reported in 2008



Anthracite Surface Mine Tonnages Reported in 2008



Change From Last Year Decrease Increase No Activity