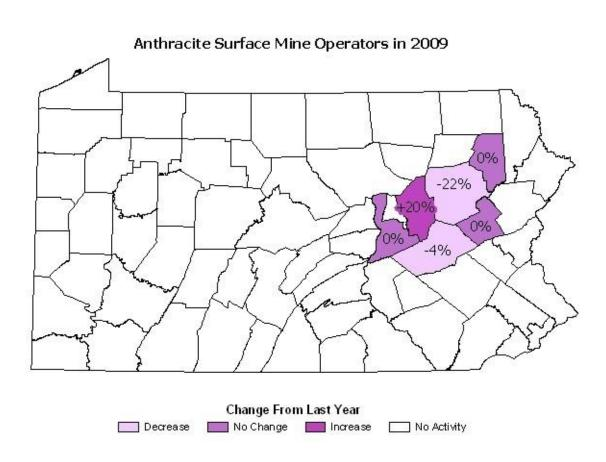
2009 ANTHRACITE SURFACE MINES SUMMARY PRODUCTION INFORMATION BY COUNTY

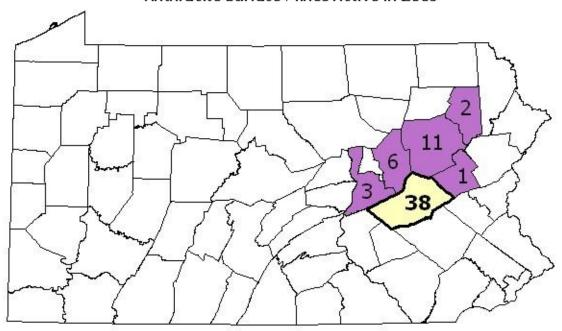
County	No. of Surface Mine Operators	No. of Surface Mines	No. of Surface Mine Employees	Hours Worked at Surface Mines	No. of Tons Produced at Surface Mines
Carbon	1	1	15	34,532	215,082
Columbia	6	6	49	110,681	499,458
Lackawanna	2	2	5	9,048	24,714
Luzerne	7	11	148	315,442	1,250,943
Northumberland	3	3	16	12,838	20,346
Schuylkill	26	38	160	283,881	760,755
REGION TOTALS	37*	61	393	766,422	2,771,298

^{*}Because some companies operate in more than one county, this figure does not equal the sum of the individual county totals.

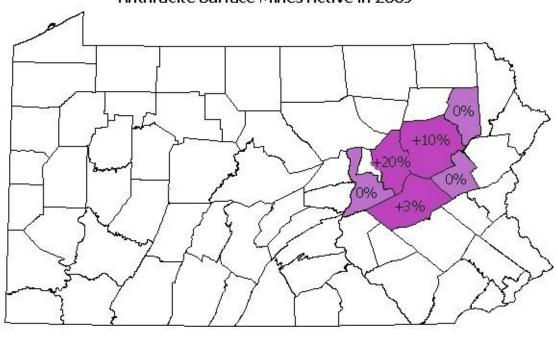
Anthracite Surface Mine Operators in 2009



Anthracite Surface Mines Active in 2009



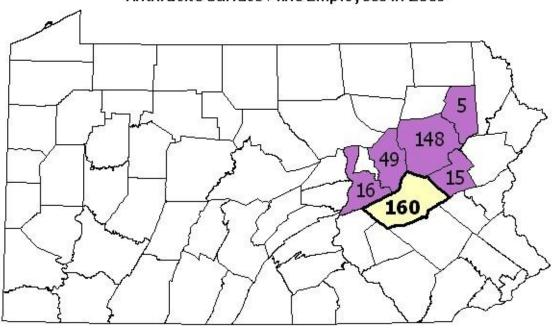
Anthracite Surface Mines Active in 2009



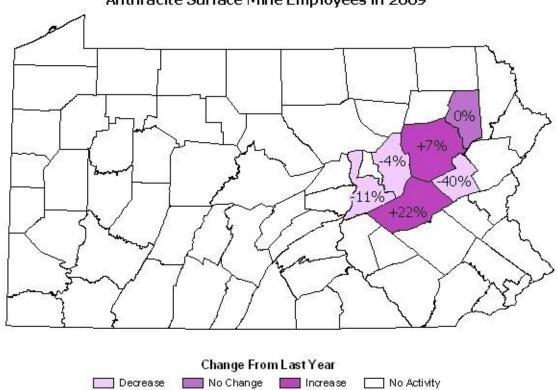
Change From Last Year

No Change Increase No Activity

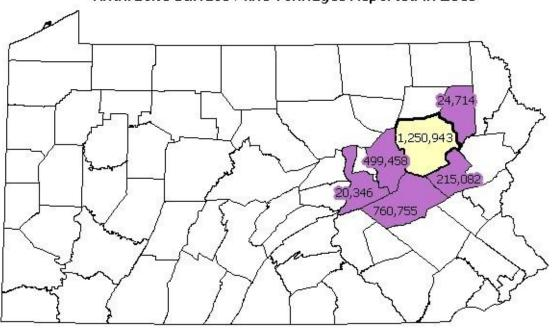
Anthracite Surface Mine Employees in 2009



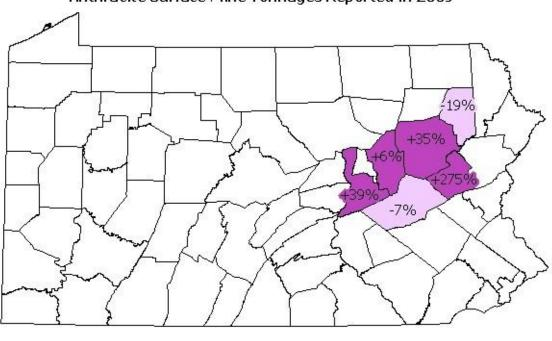
Anthracite Surface Mine Employees in 2009



Anthracite Surface Mine Tonnages Reported in 2009



Anthracite Surface Mine Tonnages Reported in 2009



Change From Last Year

Decrease Increase No Activity