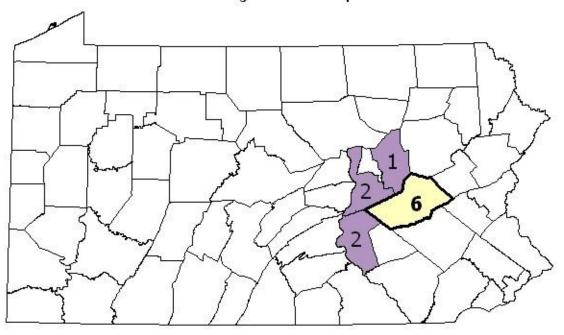
2009 ANTHRACITE UNDERGROUND MINES SUMMARY PRODUCTION INFORMATION BY COUNTY

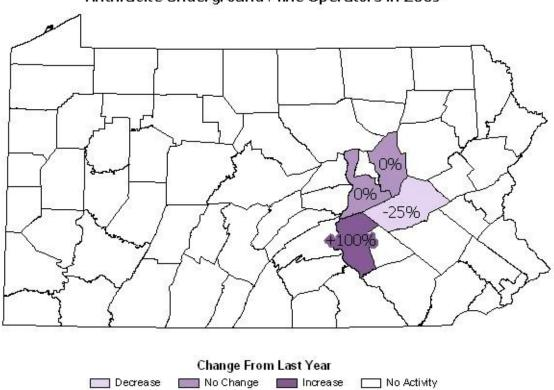
County	No. of Underground Mine Operators	No. of Underground Mines	No. of Underground Mine Employees	Hours Worked at Underground Mines	No. of Tons Produced at Underground Mines
Columbia	1	1	41	82,296	113,031
Dauphin	2	2	6	8,760	3,526
Northumberland	2	2	11	16,991	7,808
Schuylkill	6	6	33	50,188	47,355
REGION TOTALS	11*	11	91	158,235	171,720

^{*}Because some companies may operate in more than one county, this figure may not equal the sum of the individual county totals.

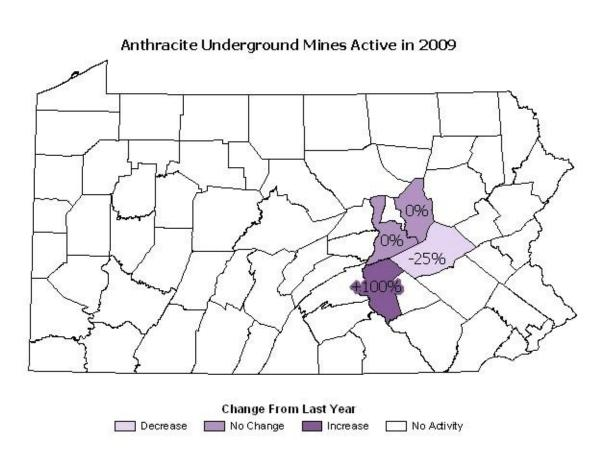
Anthracite Underground Mine Operators in 2009



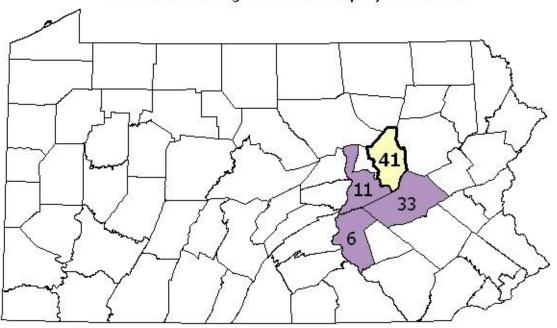
Anthracite Underground Mine Operators in 2009



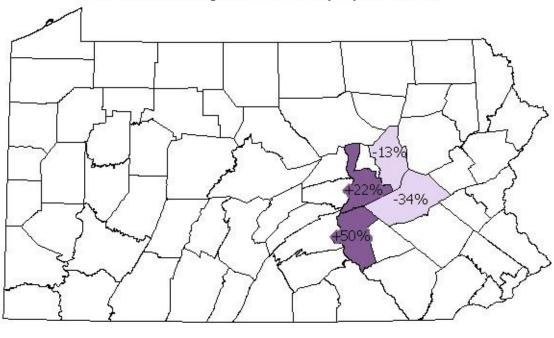
Anthracite Underground Mines Active in 2009



Anthracite Underground Mine Employees in 2009



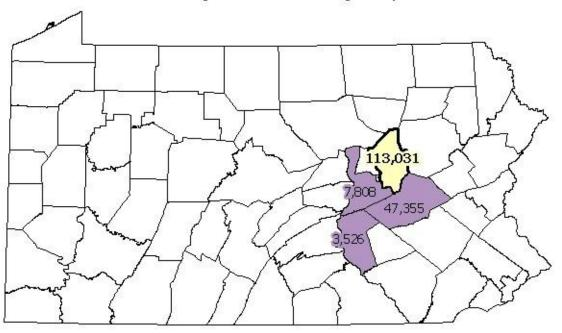
Anthracite Underground Mine Employees in 2009



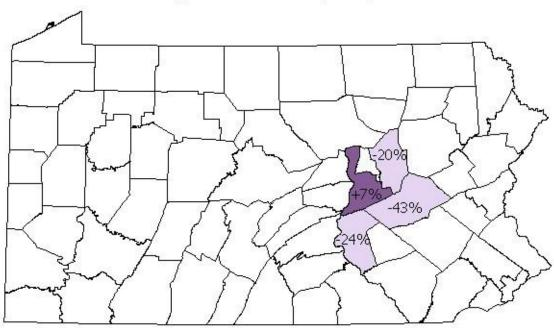
Change From Last Year

Decrease Increase No Activity

Anthracite Underground Mine Tonnages Reported in 2009



Anthracite Underground Mine Tonnages Reported in 2009



Change From Last Year

Decrease Increase No Activity