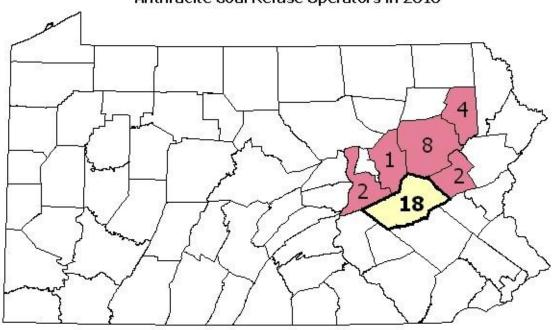
2010 ANTHRACITE COAL REFUSE SUMMARY PRODUCTION INFORMATION BY COUNTY

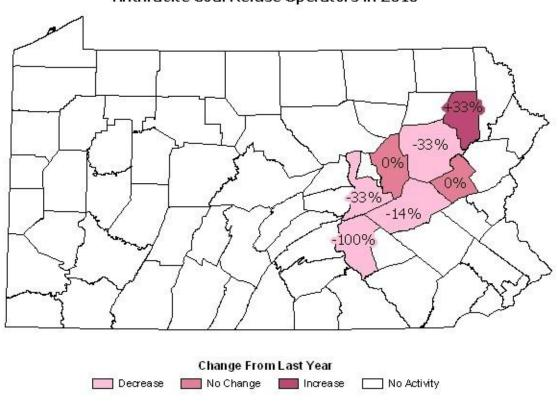
County	No. of Coal Refuse Operators	No. of Coal Refuse Sites	No. of Coal Refuse Site Employees	Hours Worked at Coal Refuse Sites	No. of Tons Produced at Coal Refuse Sites
Carbon	2	4	17	32,443	19,193
Columbia	1	1	2	3,505	96,363
Lackawanna	4	4	10	10,241	23,443
Luzerne	8	10	33	35,500	156,587
Northumberland	2	2	32	67,372	555,163
Schuylkill	18	25	132	260,506	3,063,118
REGION TOTALS	33*	46	226	409,567	3,913,867

^{*}Because some companies operate in more than one county, this figure does not equal the sum of the individual county totals.

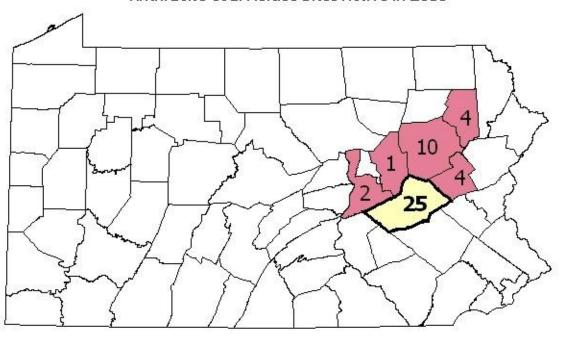
Anthracite Coal Refuse Operators in 2010



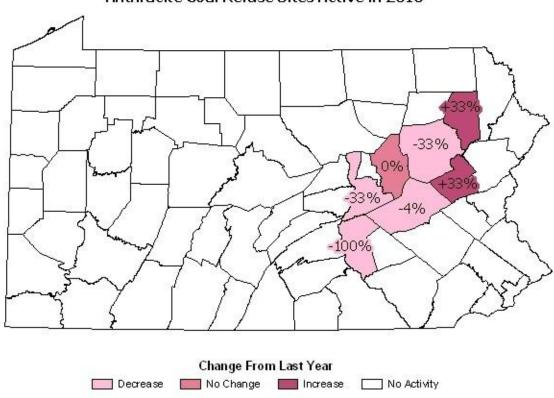
Anthracite Coal Refuse Operators in 2010



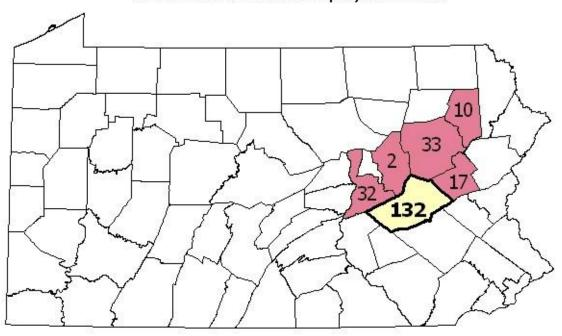
Anthracite Coal Refuse Sites Active in 2010



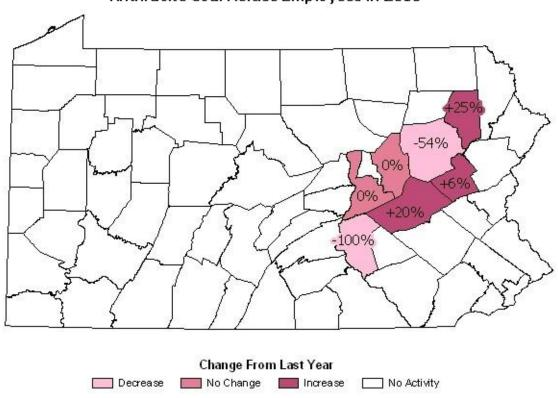
Anthracite Coal Refuse Sites Active in 2010



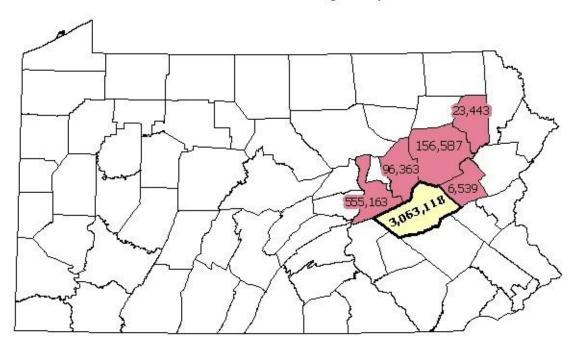
Anthracite Coal Refuse Employees in 2010



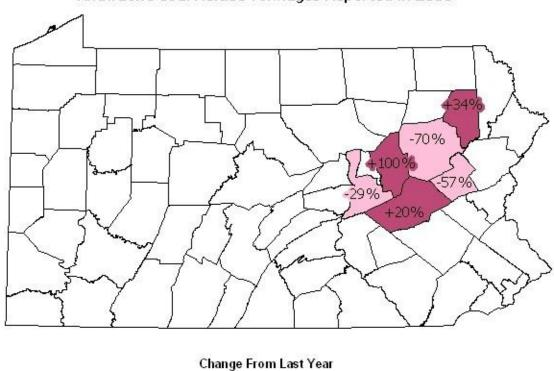
Anthracite Coal Refuse Employees in 2010



Anthracite Coal Refuse Tonnages Reported in 2010



Anthracite Coal Refuse Tonnages Reported in 2010



Decrease Increase No Activity