





Bureau of Waste Management

Bureau of Waste Management Program Overview

Citizens Advisory Council September 20, 2022

Organizational Chart





Staffing

- 54 total positions, including:
 - 12 vacancies
 - 2 contractors
- Out of 41 positions currently filled:
 - 3 eligible to retire now
 - 1 eligible to retire in 1 year
 - 2 eligible to retire in 2 years
 - 16% of current workforce eligible to retire in 2years or less



Regulated Universe

Municipal Waste (MW) Facilities

- Landfills
- Transfer Stations
- Incinerators/Resource Recovery Facilities
- Regulated Medical & Chemotherapeutic Waste Processing

Residual Waste (RW) Facilities

- Landfills
- Disposal Impoundments
- Incinerators
- Other processing/disposal



Regulated Universe

Hazardous Waste (HW)

- Treatment/Storage/Disposal Facilities (TSDFs)
- Landfills
- Historic Facilities

Other

- Waste Transporters
- Beneficial Use of Waste
- Recycling facilities and municipal recycling programs
- Waste generators



Landfill Tipping Fees

Recycling Fee

- \$2/ton on waste managed at MW landfills and resource recovery facilities
- Deposited into the Recycling Fund

Environmental Stewardship Fee

- \$0.25/ton on waste disposed at MW landfills
- Deposited into the Environmental Stewardship Fund



Landfill Tipping Fees

Disposal Fee for Municipal Waste Landfills

- \$4/ton on waste disposed at MW landfills
- Deposited into the Environmental Stewardship Fund

Host Municipality Benefit Fee

- \$1/ton on waste managed at MW landfills or other waste processing/disposal facilities
- Paid to the host municipality



Waste Disposal Trends (2015-2021)

- Overall amount being disposed has increased
 9.3%
 - 21.4 M tons in 2015
 - 23.6 M tons in 2021
- Waste disposed that was generated in PA has increased 8.3%
 - 14.3 M tons in 2015
 - 15.6 M tons in 2021



Waste Disposal Trends (2015-2021)

- MW generated in PA has increased 10.1%
 - 8.62 million tons in 2015
 - 9.59 million tons in 2021
- RW generated and disposed in PA has increased 7.1%
 - 2.99 million tons in 2015
 - 3.22 million tons in 2021



Waste Disposal Trends (2015-2021)

- Waste disposed that was generated outside
 PA has increased 11%
 - 7.1 million tons in 2015
 - 8.0 million tons in 2021
- Waste disposed at Resource Recovery Facilities (RRFs) has remained stable
 - 3.3 M tons in 2015
 - 3.3 M tons in 2021











Bureau of Waste Management

Division of Municipal & Residual Waste

Municipal & Residual Waste Facilities

- Oversees the statewide permitting and regulation of municipal and residual waste disposal and waste processing facilities
 - 52 landfills
 - 6 resource recovery facilities
 - 93 transfer facilities
- Manages and implements DEP's TENORM disposal protocol



Beneficial Use of Waste

- Permitting program for processing prior to beneficial use and beneficial use of waste
 - Accomplished through the use of approximately 100 general permits
 - Approximately 460 active authorizations under the program



Statewide Implementation

Develops and interprets waste regulations

- Develops new, or amends/interprets existing regulations
- Liaison with Regional offices and other DEP program areas
- Promote statewide consistency
- Update technical guidance documents, policies, procedures, and fact sheets



Statewide Implementation

- Evaluates proposals that apply statewide
 - Coproduct determinations
 - De-wasting requests
 - Form U waiver requests
- Pennsylvania's Fill Program
 - Management of Fill Policy
 - General Permit No. WMGR096
 - Policy Addressing Naturally Occurring
 Vanadium

Waste Tire Program

Cleanup of priority tire piles

Since the program's inception, 20 tire piles have been remediated and DEP has successfully recycled or disposed of over 40 million waste tires.

Tire Hauler Authorizations

Over 300 haulers authorized annually, on average



Current Initiatives

- Rural Transfer Facility Permit-By-Rule
- Evaluate Emerging Contaminants
 - Perfluoroalkyl and Polyfluoroalkyl Substances (PFAS)
- Development of a NEW General Permit
 - Small scale, urban composting facilities
 - Commercial food waste de-packagers and digesters









Bureau of Waste Management

Division of Waste Minimization & Planning

Implementation of Recycling Program

Municipal Recycling

- 501 local governments required to recycle
- + 771 additional communities voluntarily recycle

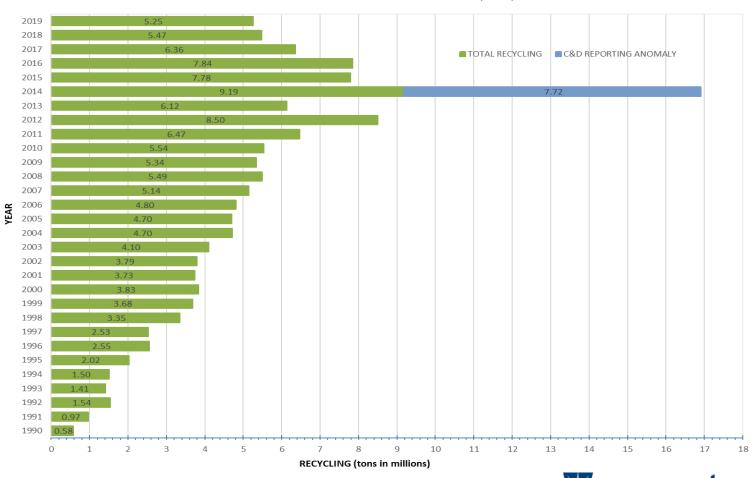
1,143 municipalities currently recycling

Nearly 12 Million Pennsylvanians actively recycle

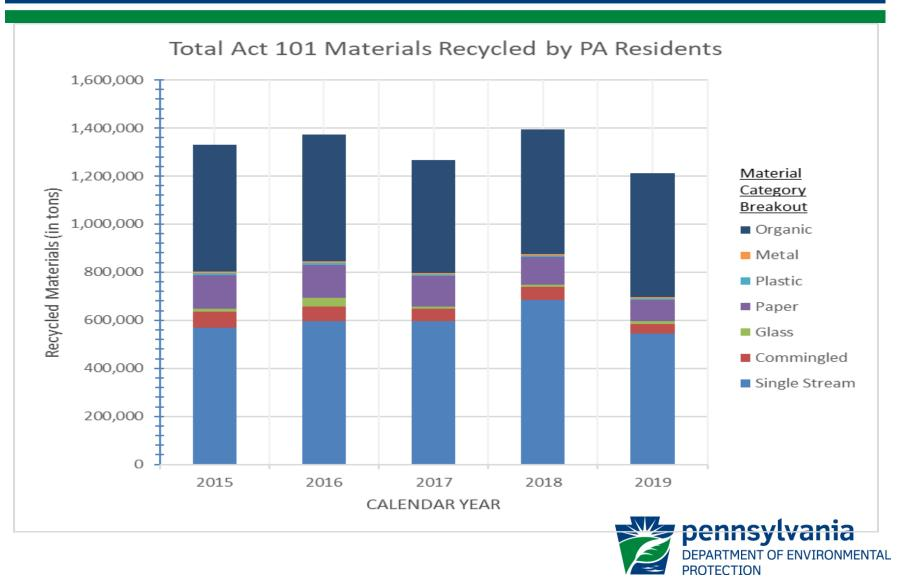


Recycling Trends

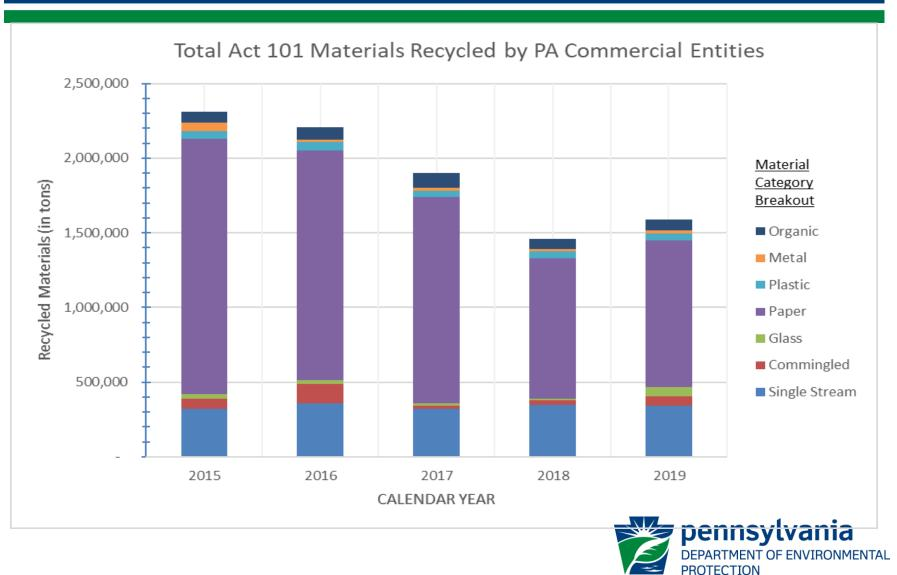
TOTAL RECYCLING IN PENNSYLVANIA (tons)



Recycling Trends



Recycling Trends



Recycling

- The Economic Contributions of Recycling to the Pennsylvania Economy (June 2017)*:
 - In 2014, PA collected, processed, and marketed
 17.4 million tons of recycled materials.
 - In 2015, PA's recycling marketplace directly employed over 66,000 people and stimulated 110,000 indirect and induced jobs.
 - Also in 2015, PA's recycling marketplace contributed \$22.6 billion to PA's gross state product.



^{*}Commissioned by PA Recycling Markets Center

Act 101 Recycling Grants

Act 101 Grants

- Section 901, County Planning Grants
- Section 902, Recycling Program Development and Implementation Grants
- Section 903, County Recycling Coordinator
 Grants
- Section 904, Recycling Performance Grants
- Section 1102, Host Inspectors Grants
- Section 1110, Independent Evaluation of Permit
 Grants



Act 101 Recycling Grants

Section 902 Grants

- \$30.5 Million Offering in FY 21/22 to support local government Municipal Recycling Implementation Grants
- Reimbursement, competitive grant program
- Primarily funds equipment-related costs
- Reduction in available grant funds due to decrease in fees collected



Act 101 Recycling Grants

Section 904 Grants

- Recycling Performance Grants available to all local governments with recycling programs
- Grant rewards communities based on materials recycled each year
- \$21.5 Million budgeted for FY 21/22
- Applications due December 30, 2022, at 3:00 pm for materials collected in calendar year 2021



Recycling Fund

Recycling Fund Budget

- Projected Fund income approximately \$43
 Million.
- Public Education increase for convenience center funding.
- Allocation of funds to target organics in the waste stream.



Covered Device Recycling Act (CDRA)

"Producer Responsibility Model"

- Requires manufacturers of covered electronic devices to recycle an amount of electronic waste material proportionate to the total weight of new devices sold annually in Pennsylvania
- Manufacturers offering sale of a covered electronic device in Pennsylvania must:
 - Annual CDRA Registration Form
 - Remit a \$5,000 Registration Fee
 - Recycling Plan
 - Annual Report



Covered Device Recycling Act (CDRA)

Program Year	Registered Manufacturers	Pounds Recycled
2016	55	
2017	62	58.1 M
2018	63	56.5 M
2019	63	56.4 M
2020	66	59.0 M
2021*	65	62.0 M

pennsylvania
DEPARTMENT OF ENVIRONMENTAL
PROTECTION

Current Initiatives - CDRA

CDRA Modernization

- White paper
- 2.5-year process
 - History, current status and recommendations for changes
 - CDRA WhitePaper SWAC-RFAC 12-16-2021.pdf (state.pa.us)



CDRA White Paper Recommendations

- Shift metrics to a convenience system that uses a return or convenience share.
- Establish permanent collection sites in every county with a minimum operating schedule.
- Require collection sites to take every type of electronic device covered by the statute.



CDRA White Paper Recommendations

- Clarify that no charge for collection, transportation or recycling can be assessed or passed on to local governments or residents by recyclers, manufacturers and retailers.
- Continue ban on landfill disposal of electronics.
- Funding for collection, transportation and recycling should not come from a tax or fee on consumers or local governments.



Current Initiatives - Act 101

Advance Modernization Efforts of Act 101

- White paper
- 2.5-year process
 - History, current status and recommendations for changes
 - (Doc Type) FINAL DRAFT ACT 101 REPORT VS
 8.5.21 W POLICY EDITS.DOCX 8/9/2021
 6:35:00 PM Ref # 3997 (state.pa.us)



Act 101 Recommendations

- Divert organic waste from landfills
- Keep recycling funds in the Recycling Fund.
- Support smaller, dual-stream and commingled waste recycling facilities.
- Create R&D grants to invest in emerging technologies.



Act 101 Recommendations

- Fund regional public Material Recovery Facilities (MRFs)
- Reinstitute a Waste Planning Section
- Oversee the development of a comprehensive education program to improve the quality of materials collected.



Act 101 Recommendations

- Expand access to recycling through convenience centers.
- Ensure all Pennsylvanians have convenient access to all recycling options.



Current Initiatives — Food Waste

- Address Food Waste through Recycling
 - Food Waste to Renewable Energy Assessment
 - PowerPoint Presentation (state.pa.us)
 - Waste Composition Study
 - Food Recovery Infrastructure Grants (FRIG)



Current Initiatives – Food Waste

Waste Composition Study

- Preliminary results:
 - Organics (food, yard waste, wood): 40%
 - Paper (cardboard, newsprint, office paper, magazines, etc.): ~25%
 - Plastics: ~21%
 - Inorganic waste (e-waste, drywall, concrete, HHW, etc.): ~7.7%
 - Metals: 3.9%
 - Glass: 2.7%



Current Initiatives – Food Waste

Food Waste Report Goals

- Quantify current levels of generation and diversion
- Inventory facilities currently accepting food waste
- Identify processing capacity at existing facilities
- Estimate the reduction in greenhouse gas (GHG)
 emissions and biogas generation resulting from the
 current level of diversion
- Identify best practices for expanding processing capacity and encouraging additional diversion



Current Initiatives – Food Waste

Food Waste Report Recommendations

- Reinstitute/Expand the Food Recovery Infrastructure Grant program
- Dedicate DEP resources to address food waste
- Establish a grant fund for food waste-to-energy infrastructure
- Provide technical assistance to largest food waste generators
- Lead by example



Food Recycling Infrastructure Grant

- Provides non-profit organizations with financial assistance to redistribute food
- Encourages partnerships between non-profit organizations and farms, retailers, wholesalers and cooperatives
- Awarded 145 projects totaling \$9.7 million in 2020
- Projected next grant opening Summer/Fall 2022
- Targeted outreach to non-profit organizations that assist in feeding school children and their families











Bureau of Waste Management

Division of Hazardous Waste

Statewide Implementation

- Oversees implementation of PA's Hazardous Waste Program
 - Facility permit program conducted by Regional Offices
 - Inspections and enforcement activities conducted by Regional Offices
 - PA's Hazardous Waste Program is authorized by U.S. EPA to be implemented in lieu of the federal program



Statewide Implementation

- Provides regulatory assistance and interpretation to regulated entities, regional office staff, and the public
 - Hazardous waste determination issues
 - Hazardous waste recycling exclusions & exemptions
 - Interfaces with the federal hazardous waste program and PA's residual waste program
 - Assures statewide consistency to the maximum extent possible

Management of Funding

- Supported by the Hazardous Sites Cleanup Fund
- Further supported through a Federal Resource Conservation and Recovery Act (RCRA) Grant from EPA
 - Runs on 3-yr cycle (new grant cycle begins Oct. 1, 2022)
 - 75/25 match (EPA/DEP)
 - Current funding
 - EPA: \$4,740,000/year
 - DEP: \$1,580,000/year



Compliance with Federal Obligations

- Ensures that the obligations and commitments of PA's U.S. EPA hazardous waste agreement are fulfilled
 - Permit obligations for hazardous waste storage, treatment & disposal facilities (issuances, renewals, modifications)
 - Compliance assistance, monitoring & enforcement
 - Waste minimization and sustainability efforts
 - Corrective action work-sharing efforts in conjunction with EPA Region 3

Compliance with Federal Obligations

- Under the RCRA Grant, DEP develops/implements annual Work Plan
 - Administrative & Program Planning
 - Authorization
 - Corrective Action
 - Data Management
 - Enforcement
 - Permitting
 - Sustainable Materials Management



Permitting & Technical Support

- Oversight of Pennsylvania's Hazardous Waste Permit Program (TSDFs)
- New commercial hazardous waste permits (Siting Team)
- Solid waste variances and petitions to delist hazardous waste
- Corrective Action Site workshare with EPA



Permitting & Technical Support

Regulatory compliance assistance

- Hazardous waste determination issues
- Hazardous waste exclusions and exemptions
- Permit requirements
- Regulatory interpretation
- Hazardous waste minimization and sustainable materials management
 - Mercury Thermostat Program
 - Mercury collection via Emergency Response
 - School Chemical Cleanout Campaign (SC3)

Permitting & Technical Support

- As of 2022, the Department regulates:
 - 2 Boilers or Industrial Furnaces (BIFs)
 - 1 Hazardous Waste Incinerator
 - 3 Subpart X facilities (OB/OD)
 - 32 Land Disposal Units
 - 35 Treatment or Storage facilities



Compliance & Information Mgmt.

- Maintain HW compliance and enforcement data in eFACTS and its translation to RCRAInfo
- Compliance assistance for regional staff and regulated community
- Notification of RCRA Subtitle C activities (Site Identification Form/8700-12)
- HW and medical waste transporter licensing



Compliance & Information Mgmt.

- Pennsylvania currently has:
 - 1,251 large quantity generators (LQGs),
 - 3,766 small quantity generators (SQGs),
 - 203 transporters, and
 - 6,799 Other facilities (can include very small quantity generators (VSQGs) and other facilities that have provided a notification of hazardous waste activities)



Current Initiatives

- RCRA C Grant Management
- Program Authorization
- Siting Team Activity
- Delisting Petitions (rulemaking process)
- Requests for Variance











Bureau of Waste Management

Division of Reporting & Fee Collection

Processing Quarterly Reports

- Processes Quarterly Operations and Fee Reports
 - Hazardous Waste Transportation Reports
 - 200 per quarter
 - \$1,237,400 HSCA Fund (2021)
 - Hazardous Waste Treatment, Storage and Disposal Reports
 - 15 per quarter
 - \$709,000 HSCA Fund (2021)



Processing Quarterly Reports

- Processes Quarterly Operations and Fee Reports
 - Municipal Waste Landfill and Resource Recovery Reports
 - 48 per quarter
 - \$42 million/yr. Recycling Fund
 - \$76 million/yr. Environmental Stewardship Fund
 - 23.5 million tons of waste reported in 2021



Processing Quarterly Reports

Processes Residual Waste Biennial Reports

- 2,600 reports submitted in 2020
 - 57% submitted electronically
 - 10,700,000 tons reported

Processes Hazardous Waste Biennial Reports

- 1,052 reports submitted in 2019
 - 256,900 tons generated
 - 221,400 tons shipped
 - 311,600 tons received



Waste Transportation Safety Program

- Act 90 of 2002, requires vehicles transporting municipal or residual waste to a waste processing or disposal facilities in Pennsylvania to have a Waste Transporter Authorization.
 - Applies to > 17,000 gross registered vehicle weight (GVW) or Trailers > 10,000 GVW
- Annual \$100 authorization fee for each vehicle and \$50 fee for each tractor and trailer



Waste Transportation Safety Program

- Authorization Program:
 - 41,000 authorized vehicles (2021)
 - ■\$3.3 million in revenue (2021)
 - Process over 7,000 authorizations per year
 - Avg. Processing Time < 6.3 days</p>
 - Electronic Submission Rates:
 - ■81% renewal applications
 - 92% addendum applications
 - 60% new applications









Bureau of Waste Management

Program Development & Support Section

Assists the Bureau

- Legislation tracking
- Right-To-Know Liaison
- IT Liaison
 - Application development/implementation
 - Web postings
 - Website development (internal/external)
- Solicit/compile information for Executive Staff



Special Projects

- Regulatory revisions
- Updates to documents
 - Technical Guidance
 - Policies
 - Fact Sheets
 - Other publications
- Promote program consistency



Keep Pennsylvania Beautiful (KPB)

- Administer grant funding
- Pick Up Pennsylvania (Spring/Fall)
- Adoption Programs
- Illegal Dump Surveys Follow-up
- Collaboration on litter/illegal dumping research



Statewide Litter Initiatives

- Priority of the Governor's Office
- Partnership between DEP/PennDOT/KPB
- Litter Study: results released January 2020
- Statewide Litter Action Plan: released November 2021
- Litter Summit to be held November 2022 in Lancaster
- www.dep.pa.gov, keyword "Litter"



Program Development & Support

Host Municipal Inspector Program

- Provide certification training
- Administer reimbursement grant program

SWAC/RFAC Liaison

- Coordinate and organize meetings
- Develop meeting agendas and materials
- Approve travel-related expenses
- Administration of Bylaws



Contact Information

- **Director's Office:** (717) 783-2388
 - Ali Tarquino Morris: <u>altarquino@pa.gov</u>
- Municipal & Residual Waste: (717) 787-7381
 - Chris Solloway: <u>csolloway@pa.gov</u>
- Waste Minimization & Planning: (717) 787-7382
 - Larry Holley: lholley@pa.gov
- Hazardous Waste: (717) 787-6239
 - Tom Mellott: mtmellot@pa.gov
- Reporting & Fee Collection: (717) 783-9258
 - Lucas Swanger: <u>lswanger@pa.gov</u>
- Program Development & Support: (717) 783-2388
 - Laura Henry: <u>lahenry@pa.gov</u>

